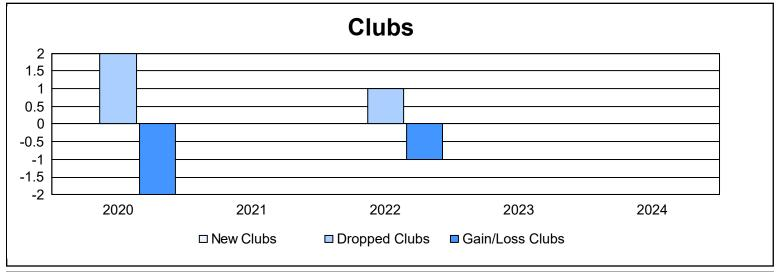
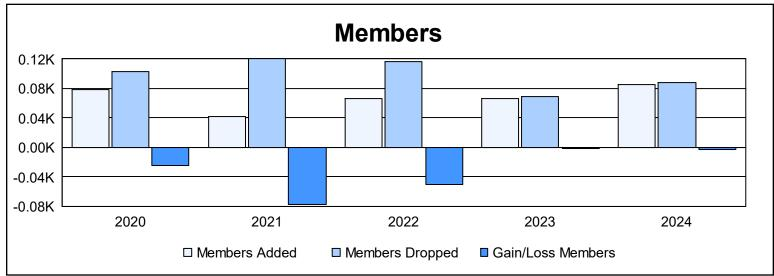
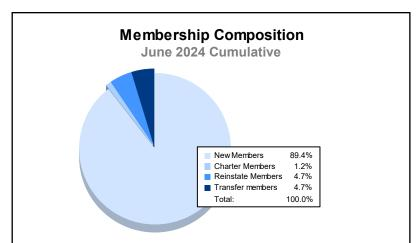
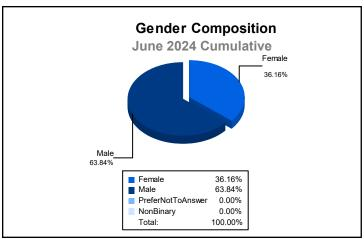
District 7 I As of June 2024 Cumulative

Year	New Clubs	Dropped Clubs	Gain/ Loss Clubs	New Members	Charter Members	Reinstate Members	Transfer Members	Total Member Added	Total Members Dropped	Gain/ Loss Members
2019-2020	0	2	-2	71	2	2	3	78	103	-25
2020-2021	0	0	0	37	0	2	3	42	120	-78
2021-2022	0	1	-1	53	0	9	4	66	116	-50
2022-2023	0	0	0	64	0	1	2	67	69	-2
2023-2024	0	0	0	76	1	4	4	85	88	-3
Average	0	1	-1	60	1	4	3	68	99	-32









MBR0065 Page 2 of 2 8/14/2024 5:25:06PM